Amplifire HEALTHCARE ALLIANCE

Performance through evidence-based training

2020 COURSE CATALOG (Q4)

CONTENTS

CONTENTS CLICK ANY LINK

COURSE LIBRARIES



Safety and Quality Essentials

10



Obstetrics



Electronic Health Record: Epic



5

Medical Equipment Management

Hospice and Palliative Care

ABOUT AMPLIFIRE

About

Foundations

Alliance Members

- Alliance Partners
- **Clinical Innovation Advisory Board**
- Learning Science Advisory Board

Мар

Purchasing



SAFETY AND QUALITY ESSENTIALS LIBRARY

The Safety and Quality Essentials Library has been developed in conjunction with multiple health systems. It is designed to improve patient safety through the prevention of hospital acquired conditions (HACs) while simultaneously promoting the early recognition, management, and communication of conditions that can lead to avoidable harm.

Infection Prevention Courseware

- → CAUTI Prevention
- CLABSI Prevention
- → Infection Prevention and COVID-19 Essentials
- → Pediatric Sepsis: Recognizing and Managing
- Preventing and Managing C. difficile
- Preventing Surgical Site Infections
- → Safe Injection Practices
- → Sepsis: Recognizing and Managing

Diagnoses and Management Courseware

- → Can't Miss Diagnoses: Aortic Dissection
- Can't Miss Diagnoses: Epidural Abscess
- Can't Miss Diagnoses: Necrotizing Fasciitis
- → Cognitive Bias
- Serious Illness and COVID-19
- → Serious Illness Philosophy and Insights* (Q4)

Clinical Support Staff Courseware

- Blood Pressure
- → EKG
- General Knowledge
- → Injections

Target Audience: Providers / Nurses / Clinical Support Staff

Learning Objectives

- Reduce the financial burden of unreimbursed Hospital Acquired Conditions (HACs) and CMS penalties
- Improve the knowledge of clinicians to increase the quality of care
- · Identify / remediate areas of clinical risk individually and organizationally

Prevention and Avoidance of Harm Courseware

- → Enhancing the Care of Patients with Behavioral Health Issues
- Management of Type 2 Diabetes Mellitus
- → Preventing Patient Falls
- Preventing Pressure Injuries
- Preventing Pediatric Pressure Injuries
- → Safe Surgery
- Target Zero Safety Coaching
- → Traumatic Brain Injury

Safe Prescribing Practices Courseware

- → Alternative Therapies* (2021)
- → Complex Presentations* (2021)
- → Medication-Assisted Treatment (MAT)* (2021)
- → Opioids for Nursing* (Q4)
- → Opioids in a Palliative Setting* (2021)
- → Opioids: Neonatal Abstinence Syndrome* (Q4)
- → Opioids: Safe Use and Management
- → Screening and Monitoring* (2021)
- → Tapering for Long-Term Opioids* (2021)







CAUTI Prevention

Target Audience: Physicians, Patient Care Technicians, Nurses, Ancillary Care Staff

Time to Complete: 25 minutes

Contributor: Intermountain Healthcare

Course Description: This course recruits learners to become part of the battle against catheterassociated urinary tract infections (CAUTI), the leading cause of avoidable patient harm.

CAUTI (RN)

- Summarize the prevalence and risk factors associated with CAUTI
- Identify when the indwelling catheters are indicated and when they should be removed
- Display proper insertion and maintenance techniques
- Demonstrate how to position and manage urinary catheter equipment, including catheters, lines, and collection bags
- Distinguish between indications for indwelling urinary catheters and intermittent catheterization
- Explain how to collect urine specimens in the presence of a catheter

CAUTI (PCT)

- Demonstrate how to position and manage urinary catheter equipment, including catheters, lines, and collection bags
- · Identify when urinary catheters need to be replaced and notify appropriate staff
- Perform appropriate cleaning and care of patients with catheters
- Ensure patients with catheters are transported correctly

Co-Developer: Intermountain Healthcare

Author Information: Course development guided by the expertise of Cherie Frame and Joyce Gamble







CLABSI Prevention

Target Audience: Physicians, Nurses

Time to Complete: 30 minutes

Contributor: Intermountain Healthcare

Course Description: This course reviews best practices used to prevent central-lineassociated-bloodstream infections (CLABSI), including relatively simple interventions such as sterile technique, disinfection, and (most critically) hand hygiene, as well as more sophisticated interventions, such as the use of antimicrobial lock solutions and line materials

- Summarize the incidence and risk factors for CLABSI
- State the elements of the CLABSI prevention bundle
- Distinguish between the preferred insertion sites for each CVC type
- Understand how CVCs can become contaminated and how to prevent contamination
- Identify the indications for catheter, needleless catheter, and administration set replacement
- Demonstrate how to aseptically maintain needleless connectors, administration sets, and CVC dressings
- Explain how to disinfect needleless connectors (with or without disinfecting caps)

Co-Developer: Intermountain Healthcare

Author Information: Course development guided by the expertise of Sharon Sumner, Jean Golden, and Joyce Gamble









Infection Prevention and COVID-19 Essentials

Target Audience: Physicians, Nurses

Time to Complete: 20-30 minutes

Contributor: ECRI Institute, Infection Prevention Partners

Course Description: This course reviews infection prevention practices, specifically in the context of the COVID-19 pandemic, and includes questions related to PPE doffing and donning, Isolation and Transmission-Based Precautions, and Equipment shortages.

- Demonstrate the proper application (donning) and removal (doffing) of Personal Protective Equipment (PPE) and identify commonly observed mistakes
- Understand safe response to PPE shortages
- Identify respirator indications (e.g. selection, allocation, proper use, extended use, and reuse)
- Perform appropriate hand hygiene
- Distinguish between Isolation and Transmission-Based Precautions, including Standard, Contact, Droplet, and Airborne
- Perform proper cleaning and disinfection of patient areas
- Clarify interim COVID-19 Guidance from CDC, FDA, OSHA, CMS, and relevant regulatory bodies

Co-Developer: ECRI Institute and Infection Prevention Partners

Author Information: Course development guided by the expertise of: Hudson Garrett Jr. (Infection Prevention Partners) Birgitta Mueller (ECRI Institute) Paul Anderson (ECRI Institute) Jim Davis (ECRI Institute) Andy Furman (ECRI Institute)





Pediatric Sepsis: Recognizing and Managing

Target Audience: Physicians

Time to Complete: 20-30 minutes

Contributor: Children's Hospital of Colorado

Course Description: This course explores the recognition and management of sepsis in pediatric patients, including early recognition, aggressive treatment, and intensive patient monitoring, and encourages learners to remember to take into account the patient's age, size, immune capacity, and infection-related syndromes that are specific to children.

CONTENTS

LIBRARY

- Summarize the prevalence of and risk factors for pediatric sepsis
- Recognize early signs of inadequate perfusion and infection that could lead to sepsis
- Identify when to pursue aggressive treatment and when to monitor
- Differentiate between sepsis, severe sepsis, septic shock (cold and warm), and SIRS
- Employ appropriate diagnostic tools and laboratory tests in the presence of suspected sepsis
- · Understand the importance of timing when caring for sepsis patients
- Initiate appropriate volume resuscitation, vasopressors, and other treatment for sepsis patients
- Participate in safety culture and process improvements (bundle practices, checklists, huddles) to improve sepsis outcomes

Co-Developer: Children's Hospital of Colorado

Author Information: Course development guided by the expertise of Halden Scott and Justin Lockwood





Preventing and Managing C. difficile

Target Audience: Physicians and Nurses

Time to Complete: 20-30 minutes

Contributor: Partners HealthCare

Course Description: This course covers evidenced-based management of C. difficile infections (CDIs), from diagnosis and treatment to management of recurrent CDI.

- Summarize prevalence of and costs associated with CDI and recurrent CDI
- Classify appropriate PPE (selection, doffing, donning) and Contact Precaution procedures to follow when caring for CDI patients
- Employ appropriate testing in the context of suspected and confirmed CDI
- Identify appropriate treatments for CDI, while remaining mindful of antimicrobial stewardship
- Define cleaning products to be used in relation to CDI patients

Co-Developer: Partners HealthCare

Author Information: Course development guided by the expertise of Erica Shenoy









Preventing Surgical Site Infections (SSIs)

Target Audience: Nurses

Time to Complete: 20-30 minutes

Contributor: Providence Health & Service

Course Description: This course examines a wide range of SSI prevention strategies, including proper and timely antibiotic use, meticulous environmental and surgical site disinfection, and effective patient temperature and glucose maintenance..

CONTENTS

LIBRARY

- Summarize SSI rates and risk factors
- In the context of antimicrobial stewardship, demonstrate when to administer prophylactic antibiotics and identify which antibiotics and antibiotic doses are appropriate
- Identify and minimize infection risks posed by healthcare workers (hand hygiene, clothing, PPE)
- Participate in safety culture and process improvements to reduce SSIs
- Classify types of SSIs for reporting purposes
- Perform warming techniques to ensure normothermia
- Employ skin and environmental cleaning practices to prevent SSIs
- Quantify effectiveness of mechanical bowel preparation (MBP)
- Use additional infection prevention measures as required by surgery type (wound protectors, antimicrobial coated sutures, wound irrigation)

Co-Developer: Providence Health & Service

Author Information: Course development guided by the expertise of Laura Staubitz, Paula Yackley, and Kari Love









Safe Injection Practices

Target Audience: Physicians, Nurses, and Clinicians tasked with administering injections

Time to Complete: 40 minutes

Contributor: Duke Infection Control Outreach Network (DICON)

Course Description: This course examines safe and unsafe injection practices surrounding the use of syringes, vials, and other injection equipment in the context of a single or multiple patients.

- Summarize the prevalence of injection outbreaks caused by unsafe injection practices
- Understand safety culture improvements that will increase safe injection practices
- Identify Never Events associated with injections
- Demonstrate appropriate use and disposal of injection equipment, including syringes, vials (single- and multi-dose), and bags, in the context of a single or multiple patients
- Use appropriate PPE and perform hand hygiene prior to performing injections

Co-Developer: Duke Infection Control Outreach Network (DICON)

Author Information: Course development guided by the expertise of Dan Sexton

dicon



Sepsis: Recognizing and Managing

Target Audience: Physicians

Time to Complete: 30 minutes

Contributor: Assorted Partners

Course Description: This course explores the recognition and management of sepsis, including early recognition, aggressive treatment, and intensive patient monitoring, as well as presents the tensions between the varying guidelines of CMS's SEP-1, Sepsis-3, and the Surviving Sepsis Campaign.

CONTENTS

LIBRARY

- Summarize the prevalence of and risk factors for sepsis
- Distinguish between the competing Sepsis guidelines
- Identify when to pursue aggressive treatment and when to monitor
- Differentiate between sepsis, severe sepsis, septic shock, and SIRS
- Employ appropriate diagnostic tools and laboratory tests in the presence of suspected sepsis
- Understand the importance of timing when caring for sepsis patients
- Initiate appropriate volume resuscitation, vasopressors, and other treatment for sepsis patients
- Participate in safety culture and process improvements to improve sepsis outcomes

Co-Developer: Assorted Partners

Author Information: Course development guided by the expertise of Dan Davis, Paul Marik, Simon Finfer, and Scott de la Cruz



Can't Miss Diagnoses: Aortic Dissection

Target Audience: Physicians

Time to Complete: 20 - 30 minutes

Contributor: Swedish Medical Center

Course Description: This course examines the risk factors for aortic dissection. It also encourages learners to maintain a high degree of suspicion when diagnosing patients to ensure that instances of Aortic Dissection are quickly recognized and treated.

LIBRARY

CONTENTS

- Summarize the prevalence of and risk factors for Aortic Dissection
- Classify the different types of Aortic Dissections
- Explain the physiology of Aortic Dissections
- Maintain a high degree of suspicion for Aortic Dissections during differential diagnosis
- Treat Aortic Dissections appropriately, based on type
- Order appropriate imaging tests to confirm and/or rule out Aortic Dissections

Co-Developer: Swedish Medical Center

Author Information: Course development guided by the expertise of Per Danielsson





Can't Miss Diagnoses: Epidural Abscess

Target Audience: Physicians

Time to Complete: 20–30 minutes

Contributor: Swedish Medical Center

Course Description: This course focuses on the classical symptoms of Epidural Abscesses and the forewarned conditions that mimic or mask Epidural Abscesses. The important risk factors will be covered as nearly all Epidural Abscess patients fall in one of the risk category groups. Additionally, this course will enhance your confident knowledge of the essentials for prompt treatment.

CONTENTS

LIBRARY

- Recognize the risk factors and symptoms of Epidural Abscesses
- Describe how to treat Epidural Abscess patients
- Differentiate between the stages of Epidural Abscess
- Describe the importance of timely Epidural Abscess diagnosis
- Employ appropriate testing to confirm and/or rule out Epidural Abscesses

Co-Developer: Swedish Medical Center

Author Information: Course development guided by the expertise of Per Danielsson





Can't Miss Diagnoses: Necrotizing Fasciitis



Time to Complete: 20–30 minutes

Contributor: Swedish Medical Center

Course Description: This course teaches to the signs and symptoms of Necrotizing Fasciitis as well as the appropriate emergency management to achieve best outcomes.

CONTENTS

LIBRARY

- Describe the risk factors and symptoms of Necrotizing Fasciitis
- Interpret lab findings to diagnose Necrotizing Fasciitis
- Treat Necrotizing Fasciitis appropriately (antibiotics and surgical management)
- Summarize the mortality rate of patients with Necrotizing Fasciitis

Co-Developer: Swedish Medical Center

Author Information: Course development guided by the expertise of Per Danielsson









LIBRARY

Target Audience: All Healthcare Providers

Time to Complete: 20–30 minutes

Contributor: Children's Hospital of Colorado

Course Description: This course is a field guide for spotting and naming cognitive biases in the medical context. Some studies conclude that cognitive bias may be responsible for more than 50% of all diagnostic error. This course examines a host of different biases and the affects they have on medical diagnoses and decision-making.

- Differentiate between the various types of cognitive bias ٠
- Recognize when a bias may be apparent at work .
- Employ techniques to overcome biases ٠

Co-Developer: Children's Hospital of Colorado

Author Information: Course development guided by the expertise of Dr. Dan Hyman and Dr. Joe Grubenhoff





Serious Illness and COVID-19

Target Audience: Caretakers of Seriously III Patients (Social Workers, Chaplains, Healthcare Providers)

Time to Complete: 20-30 minutes

Contributor: Ariadne Labs

Course Description: This course teaches the framework of the Serious Illness Conversation Guide by asking learners to respond to various patient encounter scenarios.

- Apply best approaches to beginning conversations with patients on serious illness care options
- Employ patient and family-centered communication techniques focused on understanding patient priorities, values, and preferences
- Integrate considerations related to addressing emotional needs of patients including anxiety, concern, frustration, or helplessness
- Apply scenario-based training focusing on supporting diversity, equity, and inclusion for all patients that may benefit from serious illness care

Co-Developer: Ariadne Labs

Author Information: Course development guided by the expertise of Erik Fromme











Blood Pressure

Target Audience: Clinical Support Staff, including MAs

Time to Complete: 20-30 minutes

Contributor: Texas Health Resources

Course Description: This course examines a broad range of blood pressure topics including anatomy and physiology of blood pressure, blood pressure management, hypertension management, and hypertension complications.

- Understand the anatomy and physiology related to blood pressure and hypertension
- Practice appropriate techniques for blood pressure measurement
- Differentiate between the categories of blood pressure
- Summarize hypertension management, including medication and lifestyle modifications
- Differentiate between hypertension and other related chronic conditions
- Describe the complications of hypertension, including heart attack and stroke
- Summarize the management of hypertension complications
- Identify common lab tests used in the management of hypertension and complications

Co-Developer: Texas Health Resources





EKG



Target Audience: Clinical Support Staff

Time to Complete: 20–30 minutes

Contributor: Texas Health Resources

Course Description: This course teaches to how to place EKG leads and position patients properly to ensure accurate EKG readings.

- Identify the proper placement of EKG leads
- Explain how lead and placement positioning can affect EKG tracings
- Describe how to handle electrodes
- Differentiate between common EKG tracings

Co-Developer: Texas Health Resources







General Knowledge

Target Audience: Clinical Support Staff

Time to Complete: 20–30 minutes

Contributor: Texas Health Resources

Course Description: This course covers General Knowledge topics related to the responsibilities of a Clinical Support Staff member, ranging from HIPAA to Documentation to anatomical term review.

- Describe HIPAA regulations and implications for patient privacy
- Use communication tools to ensure effective and error-free communications (STAR, SBAR, etc.)
- Explain medication documentation best practices
- Identify common conditions and their treatments
- Identify best practices for capturing vital signs
- Differentiate between commonly used anatomical terms
- Use screening tools appropriately (e.g. Patient Falls, Depression, etc.)
- Identify common tests and procedures

Co-Developer: Texas Health Resources









Injections

Target Audience: Clinical Support Staff, including MAs

Time to Complete: 20-30 minutes

Contributor: Texas Health Resources

Course Description: This course examines a broad range of injection topics (specifically related to clinical support staff) including injection routes and sites, injection equipment, complications related to injections, and safe injection practices.

- Differentiate between different injection routes and injection sites
- Select appropriate equipment for injections (e.g. needle size, gauge, etc.)
- Use appropriate injection administration techniques
- Identify complications due to injection errors
- Explain how to safely use injection equipment (e.g. needles and syringes)
- · Identify appropriate use of medication vials
- Identify common injectable medications
- Describe how to store medications safely

Co-Developer: Texas Health Resources







Enhancing the Care of Patients with Behavioral Health Issues

Target Audience: Patient-Facing Care Providers / Inpatient and Outpatient Staff

Time to Complete: 20-30 minutes

Contributor: UCHealth

Course Description: This course teaches verbal de-escalation techniques providers can use when faced with situations in which they must manage agitated or challenging patients.

- Identify common verbal de-escalation techniques and non-coercive de-escalation approaches and when to implement them
- Describe how to set clear boundaries and limits with patients
- Identify when situations escalate to the point that they require the involvement of Security or law enforcement
- Understand that staff safety is the ultimate goal when engaging with agitated patients or visitors
- Explain how to form collaborative relationships with patients and their families that help facilitate shared decision-making

Co-Developer: UCHealth

Author Information: Course development guided by the expertise of JoAnn DelMonte, Carrie Kirk, Allison Nicholson, Billie Ratliff, Amanda Thomson, Mary McDaniel, Wendy Berry, Amy Provopulos, Chelsea Carlson, Amelia Walden, Gina Bartlow, Megan Mines, Sarah Patrick, and Kyle Rosen





Management of Type 2 Diabetes Mellitus

Target Audience: Physicians (Primary Care and Specialists)

Time to Complete: 20–30 minutes

Contributor: Massachusetts General Hospital, Partners HealthCare

Course Description: This course examines the various types of glucose-lowering pharmacological agents, their side effects, and the considerations that guide the use of each.

CONTENTS

LIBRARY

- Distinguish between the classes of glucose-lowering medications and identify the indications for each
- Understand the contraindications and risks associated with each glucoselowering medication class
- Explain the side effects of glucose-lowering medications
- Adapt patient treatment regimens in a timely fashion as disease progresses, introducing additional agents as necessary
- Demonstrate how to treat patients by focusing on the disease, rather than the patient's lifestyle choices
- Explain how to start and titrate insulin therapy as disease progresses
- Understand how oral medications interact with injectable insuli

Co-Developer: Massachusetts General Hospital, Partners HealthCare

Author Information: Course development guided by the expertise of Enrico Cagliero, MD and Stephanie Eisenstat, MD









Preventing Patient Falls

Target Audience: Nurses

Time to Complete: 20-30 minutes

Contributor: Intermountain Healthcare

Course Description: This course explores the risk factors that contribute to falls and evidence-based strategies for preventing falls.

- Identify risk factors (patient factors, medications, environmental factors) that contribute to patient falls
- Use the Morse Fall Scale to assess a patient's fall risk
- Define when fall risk assessments should be performed
- Respond appropriately and respectfully to patients to prevent falls
- Explain how to report patient falls in compliance with CMS requirements

Co-Developer: Intermountain Healthcare

Author Information: Course development guided by the expertise of Cherie Frame and Joyce Gamble







CONTENTS

LIBRARY

Preventing Pressure Injuries

Target Audience: Nurses

Time to Complete: 20–30 minutes

Contributor: UCHealth

Course Description: This course covers pressure injury prevention practices, including risk assessments, patient positioning, and pressure injury prevention equipment.

- Use the BRADEN Q scale risk assessment to determine a patient's pressure injury risk
- Implement appropriate prevention practices based on BRADEN scores
- Manage patient medical devices, clothing, and accessories to prevent pressure injuries
- Employ appropriate pressure prevention equipment (specialty beds, wedges, support surfaces, etc.)
- Identify patient positioning and re-positioning to prevent pressure injuries
- Classify injuries according to the pressure injury stages
- Understand how nutrition, mobility, and activity influence pressure injury risk
- Perform skin assessments to prevent pressure injuries
- Differentiate between pressure injuries and incontinence-associated dermatitis (IAD)

Co-Developer: UCHealth

Author Information: Course development guided by the expertise of Victoria J. Hays, Erica Hamrick, Holly Tiemann, Danielle Schloffman, Kelly Bookman; Brittany Cyriaks, and Jacob Knarr





Preventing Pediatric Pressure Injuries

Target Audience: Nurses

Time to Complete: 20-30 minutes

Contributor: Children's Hospital of Colorado

Course Description: This course covers pressure injury prevention practices, including risk assessments, patient positioning, and pressure injury prevention equipment.

CONTENTS

LIBRARY

- Use the BRADEN Q scale risk assessment to determine a patient's pressure injury risk
- Implement appropriate prevention practices based on BRADEN scores
- Manage patient medical devices, clothing, and accessories to prevent pressure injuries
- Employ appropriate pressure prevention equipment (specialty beds, wedges, support surfaces, etc.)
- Identify patient positioning and re-positioning to prevent pressure injuries
- Classify injuries according to the pressure injury stages
- Understand how nutrition, mobility, and activity influence pressure injury risk
- Perform skin assessments to prevent pressure injuries
- Differentiate between pressure injuries and incontinence-associated dermatitis (IAD)

Co-Developer: Children's Hospital of Colorado

Author Information: Course development guided by the expertise of Pamela Abraham









Safe Surgery

Target Audience: Operating Room and Procedural Providers

Time to Complete: 20-30 minutes

Contributor: Ariadne Labs

Course Description: This course covers the importance of understanding the "why" behind checklists while overcoming the perception that these checklists serve only as a mere tool.

- Demonstrate human dignity and agency in Healthcare as well as philosophy and insights within the Surgery domain
- Understand the benefit of checklist implementation within the operating room
- Emphasize empowerment to all within the operating room, strengthening resilience
- Leverage communication and teamwork

Co-Developer: Ariadne Labs

Author Information: Course development guided by the expertise of Bill Berry, MD, MPA, MPH and Evan Benjamin, MD, MS, FACP









Target Zero Safety Coaching

Target Audience: Target Zero Safety Coaches (Physicians, Nurses, and Techs)

Time to Complete: 20-30 minutes

Contributor: Children's Hospital of Colorado

Course Description: This course is training for Target Zero Safety Coaches who keep a focus on Target Zero by helping colleagues recognize and apply Target Zero Safety Practices and Bundles real-time, mostly through positive reinforcement.

- Describe the roles and responsibilities of a safety coach
- Use SBI (Situation, Behavior, Impact) when giving feedback
- Ask appropriate questions and follow communication best practices in a manner that enhances coaching interactions
- Recognize the barriers to effective listening
- · Identify appropriate times and places for coaching conversations

Co-Developer: Children's Hospital of Colorado

Author Information: Course development guided by the expertise of Dan Hyman, Jessica Schwartz, and Darwin Roth









Traumatic Brain Injury

Target Audience: Physicians

Time to Complete: 20-30 minutes

Contributor: Spaulding Rehabilitation Hospital, Partners HealthCare

Course Description: This course covers the treatment of agitated patients, including environmental adaptation, thoughtful medication decisions, and frequent reassessment for continuing or worsening symptoms.

- Summarize the prevalence of TBI and PBA
- Describe the incidence of agitation in relation to TBI patients
- Employ tools to assess agitation in TBI patients
- Perform differential diagnosis before confirming diagnosis of TBI
- Understand how to modulate agitation and disruptive behavior in TBI patients
- Describe treatment options (pharmacologic and non-pharmacologic)

Co-Developer: Spaulding Rehabilitation Hospital, Partners HealthCare

Author Information: Course development guided by the expertise of Liz Adamoya, Audrien Sarneki, and Rosse Zafante







Opioids: Safe Use and Management

Target Audience: Providers tasked with prescribing opioids

Time to Complete: 20–30 minutes

Contributor: Massachusetts General Hospital, Partners HealthCare

Course Description: This course covers guidelines for the safe and effective prescribing of opioids to assist healthcare providers in delivering compassionate, evidence-based, responsible care while improving the quality and safety of patient pain management.

CONTENTS

LIBRARY

- Describe the scope of non-medical use of opioids, overdose, and opioid use disorder in the United States
- Provide safe and effective pain management for patients
- Perform appropriate opioid prescribing activities (patient agreements, urine toxicology screening, pill counts)
- Differentiate between addiction, dependence, tolerance, and pseudo-addiction
- Use Prescription Drug Monitoring Programs (PDMP) appropriately
- Manage challenging patient encounters related to pain and opioid prescribing by focusing on goals rather than pain eradication
- Understand side-effects of opioids, including analgesic tolerance, nausea, and respiratory depression
- Prescribe naloxone effectively

Co-Developer: Massachusetts General Hospital, Partners HealthCare

Author Information: Course development guided by the expertise of Darren Cullen, Sarah Wakeman, Chris Gilligan, and Scott Weiner









COMPLIANCE LIBRARY

The Compliance Library has been developed in conjunction with MedStar Health and Brigham and Women's Hospital. By design, it addresses a variety of topics that have regulatory and accreditation relevance. Like all Amplifire courses, the Compliance Library elements actively engage learners and adapt to each individual's knowledge-base, thereby keeping the content relevant by focusing on un-mastered material.

Target Audience: Clinical Audience / Non-Clinical Audience

Compliance Courses

- → Active Shooter (Q4)
- → Corporate Compliance* (Q4)
- → Emergency Preparedness and Response
- → Fire Safety
- → General Safety (Q4)
- → Hazard Communications
- → Infection Prevention and Control (Q4)
- → Laboratory Specimen Collection and Labeling
- → Patient Care Assessment and Patient Safety
- → Patient Rights (Q4)

Learning Objectives

- Reduce compliance training time by 50-75% compared to traditional methods, while improving content retention
- Identify and remediate cognitive biases that cause compliance-related issues
- Convey the latest compliance best practices to keep the workforce upto-date



Emergency Preparedness and Response

Target Audience: All Healthcare Staff (Clinical and Non-Clinical Providers)

Time to Complete: 20–30minutes

Contributor: Partners HealthCare and MedStar Health

Course Description: This course explores guidelines staff should follow when faced with an emergency event or potential disaster situation, including what to do when they are at work or at home when an emergency occurs.

CONTENTS

LIBRARY

- List the factors used to establish the Emergency Preparedness Program (EPP)
- Describe hospital emergency preparedness plans and systems
- Identify Personal Preparedness steps
- Identify the Three Basic Steps to Safety and how to perform them
- Explain the different types of security, facility, medical, and weather alerts
- List the techniques and guidelines used in emergency situations
- Differentiate between the different types of radiation emergencies and how to handle decontamination
- Explain how to respond to fire and weather alerts
- Explain where to find key emergency equipment and information

Co-Developer: Partners HealthCare and MedStar Health

Author Information: Course development guided by the expertise of Will Marvin (MedStar Health) and Tim Moore (Partners HealthCare)









Fire Safety

Target Audience: All Healthcare Staff (Clinical and Non-Clinical Providers)

Time to Complete: 20–30minutes

Contributor: Partners HealthCare and MedStar Health

Course Description: This course teaches about fire safety guidelines, the hospital fire plan, and evacuation steps in the case of a fire emergency.

- Communicate appropriately during a fire emergency
- Distinguish between the types of fire and fire extinguishers
- List steps to be taken during a fire emergency
- Differentiate between smoke zones and locations of defend-in-place

Co-Developer: Partners HealthCare and MedStar Health

Author Information: Course development guided by the expertise of Will Marvin (MedStar Health) and Jon Boyer (Partners HealthCare)









Hazard Communications

Target Audience: All Healthcare Staff (Clinical and Non-Clinical Providers)

Time to Complete: 20–30minutes

Contributor: Partners HealthCare and MedStar Health

Course Description: This course teaches learners how to appropriately respond to a chemical spill or emergency and determine the level of hazard according to the label assigned to the chemical.

- Explain how to protect yourself in case of a chemical spill
- Identify what protocols to follow during an a chemical emergency
- · Interpret labels to identity the level of hazard
- Discuss the update in Safety Data Sheets

Co-Developer: Partners HealthCare and MedStar Health

Author Information: Course development guided by the expertise of Yuri Wijting (MedStar Health) and Jon Boyer (Partners HealthCare)





Laboratory Specimen Collection and Labeling

Target Audience: Nurses, Patient Care Technicians, CNAs

Time to Complete: 20–30minutes

Contributor: Texas Health Resources

Course Description: This course orients learners to proper specimen collection and labeling procedures.

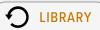
- State the significance of laboratory accrediting agencies
- Explain proper patient identity protocols
- State the significance of collected volume
- Explain the effects of contaminated blood cultures
- Support proper specimen collection
- Identify properly labeled specimens

Co-Developer: Texas Health Resources

Author Information: Course development guided by the expertise of Michael Nguyen and DeVonna McNeil









Patient Care Assessment and Patient Safety

Target Audience: Providers

Time to Complete: 20–30minutes

Contributor: Partners

Course Description: This course explores guidelines staff should follow when faced with an emergency event or potential disaster situation, including what to do when they are at work or at home when an emergency occurs.

CONTENTS

LIBRARY

- List the factors used to establish the Emergency Preparedness Program (EPP)
- Describe hospital emergency preparedness plans and systems
- Identify Personal Preparedness steps
- Identify the Three Basic Steps to Safety and how to perform them
- Explain the different types of security, facility, medical, and weather alerts
- List the techniques and guidelines used in emergency situations
- Differentiate between the different types of radiation emergencies and how to handle decontamination
- Explain how to respond to fire and weather alerts
- Explain where to find key emergency equipment and information

Co-Developer: Partners

Author Information: Course development guided by the expertise of





THE OBSTETRICS (OB/GYN) LIBRARY

The Obstetrics (OB/GYN) Library is being developed in conjunction with various Alliance Members, and Alliance Partners. Trends over the past decade indicate a decrease in overall neonate adverse events and a substantial rise in maternal morbidity - the OB/ GYN library is designed to address this (and many other complex issues) across the continuum of care.

Target Audience: Providers and Nurses

Learning Objectives

Reduce incidents and near-misses associated with the health

Obstetrics Courses

- → Postpartum Hemorrhage
- → Electronic Fetal Monitoring Certification Prep
- Shoulder Dystocia
- → Hypertension in Pregnancy

and safety of pregnant women and their unborn children

• Reduce the financial burden of malpractice claims associated with Obstetrics

CONTENTS

- Address the most frequently seen rule-based, skill-based, and knowledge-based active and latent errors in Obstetrics
- Target and reduce the most common system errors related to Electronic Fetal Monitoring (EFM) use including fear of conflict, knowledge deficits, and communication failures





LIBRARY

Postpartum Hemorrhage

Target Audience: Obstetrics Nurses and Providers

Time to Complete: 20-30 minutes

Contributor: Assorted Partners

Course Description: This course teaches learners how to identify a patient's risk of postpartum hemorrhage, how to manage it, and how to communicate with the patient and care team.

- Define postpartum hemorrhage (PPH) ٠
- Explain the incidence and prevalence of postpartum hemorrhage .
- Classify the etiologies of postpartum hemorrhage ٠
- Determine the patient's risk level ٠
- Calculate a patient's quantitative blood loss (QBL) and recognize the difference from ٠ estimated blood loss (EBL)
- Define the criteria and management steps for the 4 stages of postpartum hemorrhage ٠
- Identify essential team members on the postpartum hemorrhage management team ٠
- Model effective team communication while treating a patient with postpartum hemorrhage ٠
- Effectively communicate with a postpartum hemorrhage patient ٠
- Describe the contents of the postpartum hemorrhage cart ٠
- Select the appropriate intervention for a patient with postpartum hemorrhage, . including surgical, nonsurgical, and medications
- Determine the actions needed to provide rapid blood replacement for a patient with ٠ postpartum hemorrhage



Electronic Fetal Monitoring Certification Prep

Target Audience: Obstetrics Nurses and Providers

Time to Complete: 20–30 minutes

Contributor: Assorted Partners

Course Description: This training teaches EFM interpretation and management skills, while also solidifying learner understanding of key, fundamental principles that lead to proper interpretation and management.

CONTENTS

LIBRARY

- State basic, essential definitions for best EFM practices
- Understand and use standardized terminology and communication requirements
- Identify appropriate categories for various EFM tracings
- Conduct proper interpretation of EFM tracings in varying scenarios
- Recognize primary, secondary, and tertiary management steps





Shoulder Dystocia

Target Audience: Obstetrics Nurses and Providers

Time to Complete: 20–30 minutes

Contributor: Assorted Partners

Course Description: This course teaches the various maneuvers used to resolve shoulder dystocia and how to communicate during instances of shoulder dystocia.

- Identify the factors that place patients at higher risk for shoulder dystocia
- Differentiate between the maneuvers to resolve a shoulder dystocia
- Identify the impact of shoulder dystocias on mother and infant
- State the appropriate information needed for documentation, debrief, and team and patient communication





Hypertension in Pregnancy

Target Audience: Obstetrics Nurses and Providers

Time to Complete: 20-30 minutes

Contributor: Assorted Partners

Course Description: This training will cover the various hypertensive disorders in pregnancy, including increasing your understanding of classifications, proper diagnosis, management, and treatment options.

- Identify the classifications of hypertension in pregnancy
- Understand criteria for adequate diagnosis of each classification
- Understand signs and risk factors for each classification
- Identify proper management and treatment options



ELECTRONIC HEALTH RECORD: EPIC LIBRARY

Research indicates that user ratings on the quality of training is the single greatest predictor of overall Electronic Health Record (EHR) user experience¹. These findings, combined with reports that 1 in 3 providers cite EHRs as the leading contributor to the burnout epidemic, are leading health systems to re-invest in new and innovative training approaches².

Amplifire developed its Epic EHR training Library in conjunction with UCHealth to optimize the learner experience via an adaptive training platform designed to aid physicians, nurses, and technicians to effectively navigate the patient record workflow, reduce onboarding and training time, and optimize the use of the EHR system as a whole.

Inpatient Setting Courseware

- → Inpatient CNA
- → Inpatient Physicians/Providers
- → Inpatient RN

Outpatient Setting Courseware

- → Outpatient MA
- Outpatient Physicians/Providers
- Outpatient RN

Hybrid Setting Courseware

→ Inpatient/Outpatient Hybrid Physicians/Providers

This library is designed to cut unnecessary time spent in classroom training in half, potentially saving tens of millions of dollars of investment, by customizing training in an adaptive platform to each learner's areas of need.

Target Audience: Providers and Nurses

Learning Objectives

- Optimize the overall use of Epic to enhance EHR investment
- Reduce user frustration and error due to human factors design flaws inherent in the system
- Leverage data to customize training for individual needs

Emergency Department Setting Courseware

- → Emergency Department for Physicians/Providers
- → Emergency Department RN
- → Emergency Department Tech/MA

Specialties Courseware

- → Anesthesiology Physicians/Providers
- → Obstetrics Physicians/Providers
- → Surgery Physicians/Providers

Longhurst, et al. "Local Investment in Training Drives Electronic Health Record User Satisfaction" Applied Clinical Informatics, vol 10., no. 2, 2019, pp. 331-335.
Leslie Kane, MA (January 16, 2019). Medscape National Physician Burnout, Depression & Suicide Report 2019. Retrieved from https://www.medscape.com/slide-show/2019-lifestyle-burnout-depression-6011056?faf=1#5

Inpatient CNA



Target Audience: Inpatient CNAs

Time to Complete: 1 hour

Contributor: UCHealth

Course Description: This course teaches learners the basics of Epic use (including Chart Review, Patient Lists, etc.), and also examines Navigators and Activities specific to the inpatient CNA's role.

- Navigate and customize Patient Lists
- Find and update patient information in the Patient Chart
- Search for reports and lab information
- Use the Work List to find and document Tasks
- Appropriately document in Flowsheets

Co-Developer: UCHealth

Author Information: Course development guided by the expertise of CT Lin, Lori Reece, Mandy White, and Mike Schlater

uchealth





Inpatient Physicians/Providers

Target Audience: Inpatient Physicians / Providers

Time to Complete: 30-35 minutes

Contributor: UCHealth

Course Description: This course teaches learners the basics of Epic use (including Chart Review, Patient Lists, etc.) and also examines Navigators and Activities specific to the inpatient physician's role.

- Navigate and customize Patient Lists ٠
- Find and update patient information in the Patient Chart ٠
- Search for reports and lab information ٠
- Perform Medication Reconciliation ٠
- Find, add, and modify orders and order sets ٠
- Set a patient's pharmacy
- Differentiate between signing, sign and hold, releasing .
- Use SmartTools and Notewriter to perform appropriate documentation ٠
- Enter charges appropriately ٠
- List the actions available to the patient through their patient portal ٠

Co-Developer: UCHealth

Author Information: Course development guided by the expertise of CT Lin, Lori Reece, Catherine Dale, Lesley Wallace, Lucinda Welch and Priscilla Clute





Inpatient RN



Target Audience: Inpatient Nurses

Time to Complete: 2 hours

Contributor: UCHealth

Course Description: This course teaches learners the basics of Epic use (including Chart Review, Patient Lists, etc.), and also examines Navigators and Activities specific to the inpatient nurse's role.

- Navigate and customize Patient Lists
- Find and update patient information in the Patient Chart
- Search for reports and lab information
- Use the Brain to find and document Tasks
- Appropriately document in Flowsheets and the LDA Avatar
- Find, add, and modify orders and order sets
- Use the Mar to document medication administration
- Prepare the AVS and Discharge Instructions

Co-Developer: UCHealth

Author Information: Course development guided by the expertise of CT Lin, Lori Reece, Mandy White, and Mike Schlater







Outpatient MA

Target Audience: Outpatient Medical Assistants

Time to Complete: 2 hours

Contributor: UCHealth

Course Description: This course teaches learners the basics of Epic use (including Chart Review, Patient Lists, etc.), and also examines Navigators and Activities specific to the outpatient medical assistant's role.

- Navigate and customize the Schedule
- Find and update patient information in the Patient Chart
- Search for reports and lab information
- View and update information in the Rooming navigator
- Appropriately document in Flowsheets
- Find, add, and modify orders
- Use In Basket to manage communications

Co-Developer: UCHealth

Author Information: Course development guided by the expertise of CT Lin, Lori Reece, and Patricia Brown





Outpatient Physicians/Providers

Target Audience: Outpatient Physicians and Providers

Time to Complete: 20-30 minutes

Contributor: UCHealth

Course Description: This course teaches learners the basics of Epic use (including Chart Review, Patient Lists, etc.), but also examines Navigators and Activities specific to the outpatient physician's role.

CONTENTS

- Find and update patient information in the Patient Chart
- Search for reports and lab information
- · Find, add, and modify orders and order sets
- Set a patient's pharmacy
- Differentiate between signing, sign and hold, releasing
- Use SmartTools and Notewriter to perform appropriate documentation
- Enter charges appropriately
- List the actions available to the patient through their patient portal
- Use In Basket to manage communications

Co-Developer: UCHealth

Author Information: Course development guided by the expertise of CT Lin, Lori Reece, Catherine Dale, Lesley Wallace, Lucinda Welch and Priscilla Clute





Outpatient RN



Target Audience: Outpatient Nurses

Time to Complete: 2 hours

Contributor: UCHealth

Course Description: This course teaches learners the basics of Epic use (including Chart Review, Patient Lists, etc.), and also examines Navigators and Activities specific to the outpatient nurse's role.

- Navigate and customize the Schedule
- Find and update patient information in the Patient Chart
- Search for reports and lab information
- View and update information in the Rooming navigator
- Appropriately document in Flowsheets
- Find, add, and modify orders
- Use In Basket to manage communications

Co-Developer: UCHealth

Author Information: Course development guided by the expertise of CT Lin, Lori Reece, and Patricia Brown









Inpatient / Outpatient Hybrid for Physicians / Providers

Target Audience: Inpatient/Outpatient Physicians, Providers, and Residents

Time to Complete: 50-60 minutes

Contributor: UCHealth

Course Description: This course teaches learners the basics of Epic use (including Chart Review, Patient Lists, etc.), and also examines Navigators and Activities specific to the inpatient/outpatient physician's role.

- Navigate and customize Patient Lists
- Find and update patient information in the Patient Chart
- Search for reports and lab information
- Perform Medication Reconciliation
- Find, add, and modify orders and order sets
- Set a patient's pharmacy
- Differentiate between signing, sign and hold, releasing
- Use SmartTools and Notewriter to perform appropriate documentation
- Enter charges appropriately
- List the actions available to the patient through their patient portal
- Use In Basket to manage communications

Co-Developer: UCHealth

Author Information: Course development guided by the expertise of CT Lin, Lori Reece, Catherine Dale, Lesley Wallace, Lucinda Welch and Priscilla Clute









Emergency Department for Physicians/Providers

Target Audience: Emergency Department Physicians / Providers

Time to Complete: 50-60 minutes

Contributor: UCHealth

Course Description: This course teaches learners the basics of Epic use (including Chart Review, Patient Lists, etc.), and also examines Navigators and Activities specific to the Emergency Department physician's role.

- Navigate and use the Track Board
- Use the ED Manager
- Find patient information
- Customize Epic
- Find, add, and modify orders and order sets
- Perform Medication Reconciliation
- Use In Basket to manage communications
- Use SmartTools and complete appropriate documentation

Co-Developer: UCHealth

Author Information: Course development guided by the expertise of CT Lin, Lori Reece, Patricia Brown, and Rachel Billings







Emergency Department RN

Target Audience: Emergency Department Nurses

Time to Complete: 50-60 minutes

Contributor: UCHealth

Course Description: This course teaches learners the basics of Epic use (including Chart Review, Patient Lists, etc.), and also examines Navigators and Activities specific to the Emergency Department nurse's role.

- Navigate and use the Track Board
- Use the ED Manager
- Find patient information
- Customize Epic
- Document in the ED and Rapid Intake Narrators
- Find, add, and modify orders and order sets
- Use the MAR
- Use ED Narrator to complete appropriate documentation

Co-Developer: UCHealth

Author Information: Course development guided by the expertise of CT Lin, Lori Reece, Patricia Brown, and Rachel Billings









Emergency Department Tech/MA

Target Audience: Emergency Department Techs and Medical Assistants

Time to Complete: 50-60 minutes

Contributor: UCHealth

Course Description: This course teaches learners the basics of Epic use (including Chart Review, Patient Lists, etc.), and also examines Navigators and Activities specific to the Emergency Department tech/MA's role.

- Navigate and use the Track Board
- Use the ED Manage
- Find patient information
- Customize Epic
- Document in the Tech and Rapid Intake Narrators
- Find and act on orders
- Use Tech Narrator to complete appropriate documentation

Co-Developer: UCHealth

Author Information: Course development guided by the expertise of CT Lin, Lori Reece, Patricia Brown, and Rachel Billings







Target Audience: Anesthesiologists

Time to Complete: 30–40 minutes

Contributor: UCHealth

Course Description: This course teaches learners the basics of Epic use (including Chart Review, Patient Lists, etc.), and also examines Navigators and Activities specific to the anesthesiologist's role.

CONTENTS

- Navigate status boards to find patients
- Navigate and customize Patient Lists
- Search for reports and lab information
- Search for and manage orders, order sets, and phase of care
- Understand Epic iconography (medications, Results Review, etc.)
- Navigate the L&D Grease Board
- Use NoteWriter for complete documentation, including Post-Op documentation
- Use the Preprocedure and Intraprocedure navigators
- Request Outside Records and find consent forms

Co-Developer: UCHealth

Author Information: Course development guided by the expertise of CT Lin, Lori Reece, Annette Vizena, and Terri Bauman







CONTENTS

Obstetrics Physicians/Providers

Target Audience: Obstetrics Physicians and Providers

Time to Complete: 40-50 minutes

Contributor: UCHealth

Course Description: This course teaches learners the basics of Epic use (including Chart Review, Patient Lists, etc.), and also examines Navigators and Activities specific to the obstetric physician's role.

- Navigate the L&D Greaseboard
- Find and update patient information in the Patient Chart
- Search for reports and lab information
- Perform Medication Reconciliation
- Find, add, and modify orders and order sets
- Differentiate between signing, sign and hold, releasing
- Use SmartTools and Notewriter to perform appropriate documentation
- Enter charges appropriately

Co-Developer: UCHealth

Author Information: Course development guided by the expertise of CT Lin, Lori Reece, and Patricia Brown







Surgery Physicians/Providers

Target Audience: Surgical Physicians / Providers

Time to Complete: 25–30 minutes

Contributor: UCHealth

Course Description: This course teaches learners the basics of Epic use (including Chart Review, Patient Lists, etc.), and also examines Navigators and Activities specific to the surgical physician's role.

- Navigate and customize Patient Lists
- Use the Snapboard
- Find and update patient information in the Patient Chart
- Search for reports and lab information
- Perform Medication Reconciliation
- Find, add, and modify orders and order sets
- Use SmartTools and Notewriter to perform appropriate documentation
- Enter charges appropriately

Co-Developer: UCHealth

Author Information: Course development guided by the expertise of CT Lin, Lori Reece, and Patricia Brown





MEDICAL EQUIPMENT MANAGEMENT LIBRARY

The Medical Equipment Management Library was originally developed in partnership with Providence Health to take on the CRE Superbug appearing in the Olympus Duodenoscope. Through our partnership with the Association for the Advancement of Medical Instrumentation and eventually with Olympus directly, we are expanding this library to other high-risk equipment issues.

Medical Equipment Management Courses

- → Reprocessing: Olympus Evis Exera Q180 Duodenoscope
- → Reprocessing: Olympus Evis Exera 160VF, 160F, & Q180V Duodenovideoscopes
- → Reprocessing: Olympus TJF-Q190V Duodenoscope* (Q3)
- → Reprocessing: Pentax ED-3460TK Video Duodenoscope
- Surgical Sterile Instrument Processing (Centralized Sterile Processing)
- → Syringe Infusion Pump Safety
- → Mammography
- Imaging Appropriately
- → EKG Interpretation Assessment

Target Audience: Providers, Nurses, Reprocessing Technicians, and Imaging Technicians

Learning Objectives

• Ensuring technical staff have the proper and proven training to avoid error and infection







Reprocessing: Olympus Evis Exera Q180 Duodenoscope

Target Audience: Endoscope Reprocessing Technicians

Time to Complete: 30-35 minutes minutes

Contributor: Olympus America

Course Description: This course teaches learners the intricate steps of endoscope reprocessing and encourages them to become defenders of patient safety for those undergoing endoscopy procedures.

- · Identify the various parts of an endoscope
- Perform endoscope reprocessing steps from pre-cleaning through sterilization
- Describe how to safely store endoscopes
- Understand the safety issues surrounding endoscope reprocessing, including the potential harm that can be done to patients, the reprocessing technician, and the equipment itself

Co-Developer: Olympus America

Author Information: Course development guided by the expertise of Melinda Benedict, Jason Ashraf, Liza Ayala, and Stevi Jerrold









Reprocessing: Olympus Evis Exera 160VF, 160F, & Q180V Duodenovideoscopes

Target Audience: Endoscope Reprocessing Technicians

Time to Complete: 35 minutes

Contributor: Providence Health & Services

Course Description: This course teaches learners the intricate steps of endoscope reprocessing and encourages them to become defenders of patient safety for those undergoing endoscopy procedures.

- Identify the various parts of an endoscope
- Perform endoscope reprocessing steps from pre-cleaning through sterilization
- Describe how to safely store endoscopes
- Understand the safety issues surrounding endoscope reprocessing, including the potential harm that can be done to patients, the reprocessing technician, and the equipment itself

Co-Developer: Providence Health & Services

Author Information: Course development guided by the expertise of Shannan Hove and Thomas Rowe









Reprocessing: Pentax ED-3460TK Video Duodenoscope

Target Audience: Endoscope Reprocessing Technicians

Time to Complete: 35 minutes

Contributor: Providence Health & Services

Course Description: This course teaches learners the intricate steps of endoscope reprocessing and encourages them to become defenders of patient safety for those undergoing endoscopy procedures.

- · Identify the various parts of an endoscope
- · Perform endoscope reprocessing steps from pre-cleaning through sterilization
- Describe how to safely store endoscopes
- Understand the safety issues surrounding endoscope reprocessing, including the potential harm that can be done to patients, the reprocessing technician, and the equipment itself

Co-Developer: Providence Health & Services

Author Information: Course development guided by the expertise of Kelly Pagel







Surgical Sterile Instrument Processing (Centralized Sterile Processing)

Target Audience: Endoscope Reprocessing Technicians

Time to Complete: 20–30 minutes

Contributor: Banner Health

Course Description: This course explores the various steps of and efforts involved in centralized sterile processing, covering vocabulary, best practices, and procedures.

- Define sterilization terms (bioburden, disinfection, antiseptic, etc.)
- Differentiate between the types of cleaning solutions, disinfectants, antiseptics and water
- Explain how to use wraps, pouches, packaging, and labels
- Discuss appropriate implementations of immediate use steam sterilization (IUSS)
- Explain how to appropriate transport equipment
- Describe how to load a sterilizer

Co-Developer: Banner Health

Author Information: Course development guided by the expertise of Tiffany Solberg, Ayda Menjugas MacDuff, Candace Schlickin, Emily Ellis, and Noelle Trinder









Syringe Infusion Pump Safety

Target Audience: RNs, Healthcare Providers tasked with utilization of infusion pumps

Time to Complete: 20-30 minutes

Contributor: Massachusetts General Hospital, Partners HealthCare

Course Description: This course teaches the principles and techniques of syringe infusion pump use that will help learners deliver the best outcomes for patients.

- Identify indications for infusion pump use
- Define mechanical and physical terms associated with infusion pumps (slack, striction, flexure, etc.)
- Describe mitigation methods to prevent medication delivery delays associated with infusion pump use
- Explain how syringe and tubing size, orientation, and compliance impact flow stability and medication delivery
- Identify the factors associated with infusion pump alarms
- Describe how physical positioning of pump in relation to patient impacts medication delivery
- Identify complications and implications associated with air bubbles in infusion pump syringes

Co-Developer: Massachusetts General Hospital, Partners HealthCare

Author Information: Course development guided by the expertise of Christopher Colvin and Nathaniel Sims









LIBRARY

Target Audience: Breast Radiologists

Time to Complete: 20–30 minutes

Contributor: Penn State Health

Course Description: This course teaches breast radiologists about the multiple imaging modalities, how to interpret images correctly, and appropriate interventional techniques to diagnose benign versus malignant disease.


- Discuss the Breast Imaging Reporting and Data System (BI-RADS), including ٠ suspicious microcalcifications, masses, and asymmetries, with all available imaging modalities
- Compare and contrast pre-procedural planning techniques for breast biopsies ٠
- Choose the most appropriate imaging modality to guide percutaneous breast ٠ biopsy and discuss post-procedural planning and management
- Utilize radiology-pathology correlation to recommend appropriate follow-up and ٠ treatment of patients

Co-Developer: Penn State Health

Author Information: Course development guided by the expertise of Joe Fotos







Imaging Appropriately

Target Audience: Physicians and Radiologists

Time to Complete: 20-30 minutes

Contributor: Texas Health Resources

Course Description: This course is designed to assist clinicians in deciding which patients should undergo advanced imaging (CT, MRI, and Ultrasound).

• Identify appropriate imaging tests to run based on patient signs and symptoms

Co-Developer: Texas Health Resources

Author Information: Course development guided by the expertise of Alex Klacman

Texas Health







EKG Interpretation Assessment

Target Audience: Acute Care Providers, Telemetry / ICU / ED Providers, Monitor Technicians

Time to Complete: 20-30 minutes

Contributor: Texas Health Resources

Course Description: These courses are meant to assess a learner's ability to interpret EKG waves. There are three versions of this course: Monitor Technician, Acute Care, and ED/ICU/Telemetry. The Acute Care and ED/ICU/Telemetry exams also assess a learner's knowledge of nursing interventions to take based on the EKG wave.

- Identify the different parts of an EKG wave
- Identify the ventricular rate, PR interval, and QRS duration of an EKG wave
- Differentiate between the different EKG waves
- Describe the nursing interventions required based on an EKG interpretation

Co-Developer: Texas Health Resources

Author Information: Course development guided by the expertise of Alex Klacman

Texas Health





HOSPICE, PALLIATIVE, AND RESTORATIVE CARE LIBRARY

This library was developed with two key partners:

- American Academy of Hospice and Palliative Medicine
- Association of Rehabilitation Nursing

Due to the effects of chronic diseases on an aging population, the need for caregiving for older adults by formal, professional caregivers will increase sharply during the next several decades. In 2014, about 67,000 paid, regulated long-term care services providers served about 9 million people in the United States. In

- → Essentials of Hospice and Palliative Care: 9 modules
- → Introduction to Rehabilitation Nursing: 16 modules
- → Restorative Nursing Assistant: 5 modules

2015, hospice patients received a total of 96,052,577 days of care paid for by Medicare.

Two factors—longer life spans and aging baby boomers—will combine to double the population of Americans aged 65 years or older during the next 25 years. By 2030, older adults will account for roughly 20% of the US population.

Target Audience: Practitioners



Essentials of Hospice and Palliative Care

Target Audience: Practitioners

Time to Complete: 30 minutes each

Contributor: American Academy of Hospice and Palliative Medicine

Course Description: The American Academy of Hospice and Palliative Medicine's 9-module primer provides a critical foundation for practitioners who want to understand the principles of hospice and palliative medicine, including hospice & palliative care principles, pain management, and ethical / legal issues.

CONTENTS

LIBRARY

The modules below can be purchased separately or as a 9-module bundle.

- → Alleviating Psychological and Spiritual Pain (Essentials 2)
- → Assessing and Treating Pain (Essentials 3)
- → Managing Nonpain Symptoms (Essentials 4)
- → Communication and Teamwork (Essentials 5)
- → Ethical and Legal Issues (Essentials 6)
- → Caring for People with HIV/AIDS (Essentials 7)
- → Caring for Pediatric Patients (Essentials 8)
- → Caring for Patients with Chronic Illnesses: Dementia, COPD, and CHF (Essentials 9)

Co-Developer: American Academy of Hospice and Palliative Medicine



Introduction to Rehabilitation Nursing

Target Audience: Practitioners

Time to Complete: 30 minutes each

Contributor: Association of Rehabilitation Nurses

Course Description: This course from the Association of Rehabilitation Nursing (ARN) is ideal for individual nurses seeking to develop a foundation in rehabilitation nursing, as well as for units and facilities looking to provide consistent, flexible, and personalized rehabilitation nursing training to their staff. Nurses will advance their expertise with evidence-based techniques in areas such as patient and family communication, rehabilitation challenges, and goal setting.

Nurses can earn a total of 12 CNEs of continuing nursing education credit. The modules below can be purchased separately or as a 16-module bundle.

- → Introduction to Rehabilitation → Neuropathophysiology → Dysphagia → Disability → Safe Patient Handling
- Communication -
- **Patient & Family Education** ⇒
- Pain Management +
- Musculoskeletal & Body Mechanics ⇒
- → Autonomic Dysreflexia

- → Bladder Management
- **Bowel Management** ⇒
- **Skin Integrity & Wound Care** ⇒
- Sexuality ⇒
- **Pediatrics** →
- → Gerontology

Co-Developer: Association of Rehabilitation Nurses





CONTENTS







Restorative Nursing Assistant

Target Audience: Practitioners

Time to Complete: 30 minutes each

Contributor: Association of Rehabilitation Nurses

Course Description: ARN's Restorative Nursing Assistant Course is ideal for facilities looking to provide flexible and personalized core training to their nursing assistant staff, as well as individual nursing assistants seeking to develop a foundation in restorative nursing practice. Nurses will come away with expertise in the principles of restorative care, how to improve quality of life, and key challenges in caregiving.

The full course is made up of 5 modules, each focusing on a set of restorative nursing topics or concepts, mirroring the content of ARN's *Restorative Nursing: A Training Manual for Nursing Assistants* publication.

The modules below can be purchased separately or as a 5-module bundle.

- → Philosophy of Restorative Nursing: Dispelling the Myths
- → Mobility & Activities of Daily Living
- → Swallowing/Communication & Cognition
- → Bladder, Bowel & Skin Care
- → Therapeutic Activities & Caregiver Challenges

Co-Developer: Association of Rehabilitation Nurses





ABOUT AMPLIFIRE

With more than 2.3 billion learner interactions to date, the Amplifire training platform helps hospitals thrive by improving their clinician's on-the-job performance. Patented algorithms detect and correct the knowledge gaps, doubts, and misconceptions that Amplifire has discovered in clinician's minds in every hospital setting. Healthcare systems have adopted Amplifire as a core operating asset that transforms training from a rote activity, where managers only hope for results, into a strategic tool that delivers a workforce aligned with evidence-based, best practices. Simply put, it saves lives while lowering costs.







A learning platform built on four pillars

Brain Science: The Amplifire platform uses 18 cognitive and emotional triggers that boost learning and long-term memory. Combining twenty years of research with 2.5 billion learner interactions to date, the platform creates a learning experience like no other that rapidly moves people to knowledge mastery.

Adaptive Learning: Amplifire is Socratic, asking questions first to assess learners' knowledge and confidence. With this unique dataset, algorithms then create a personal path to mastery for each individual. For example, it may take one learner 15 minutes to travel a particular learning path and reach mastery. Another learner might take 23 minutes to master the topic along a completely different path.

Confidently Held Misinformation (CHM): Amplifire finds and fixes CHM information a person believes is correct but is actually wrong. CHM is the precursor to mistakes because misplaced confidence drives the wrong behavior. In hundreds of Amplifire deployments, CHM is always present at between 18% and 42% of workforce knowledge. Eliminating CHM fixes mistakes before they happen.

Learner Insights: Dashboards provide a view into each learner's journey. You can see where learners are struggling and which instructors or modalities are most effective. For the first time, you now have tangible evidence that individuals have learned.



ALLIANCE MEMBERS

The Amplifire Healthcare Alliance is a group of major health systems, hospitals, physicians, and nurses working together to increase knowledge and drive better decision making in healthcare. We have aligned our efforts to reduce loss, improve performance, change behavior, and positively affect outcomes.

Alliance Members agree to use courseware to impact clinical outcomes, assess efficacy of the interventions, and share learner-level data (blinded and aggregated) to the benefit of all Members. Alliance Founding Members are given priority opportunities to co-develop content and participate in the revenue share from the sale of that courseware.





ALLIANCE PARTNERS

The Amplifire Healthcare Alliance is also honored to work closely with the following Co-Development partners in the development and distribution of our courseware. Special thanks to our Business Partners in helping drive better clinical outcomes:







CLINICAL INNOVATION ADVISORY BOARD

We are guided in our efforts by our prestigious Clinical Innovation Advisory Board, led by Brent James, MD. This group works to ensure that we are asking the right questions, attacking the right problems, and honestly and correctly evaluating the efficacy of our efforts.





Brent C. James, MD, MStat

Clinical Professor at the Clinical Excellence Research Center, Stanford University School of Medicine. Chairman, Amplifire Innovation Advisory Board. NY Times article





Maureen Bisognano

National Academy of Medicine; President Emerita and Senior Fellow, Institute for Healthcare Improvement (IHI). IHI Video





Terry Fairbanks, MD

Professor of Emergency Medicine, Georgetown University Hospital; Vice President Quality and Safety, Medstar Health Human Factors Video







Peter Pronovost

Chief Clinical Transformation Officer at University Hospitals, Professor at the Johns Hopkins School of Medicine. Wikipedia



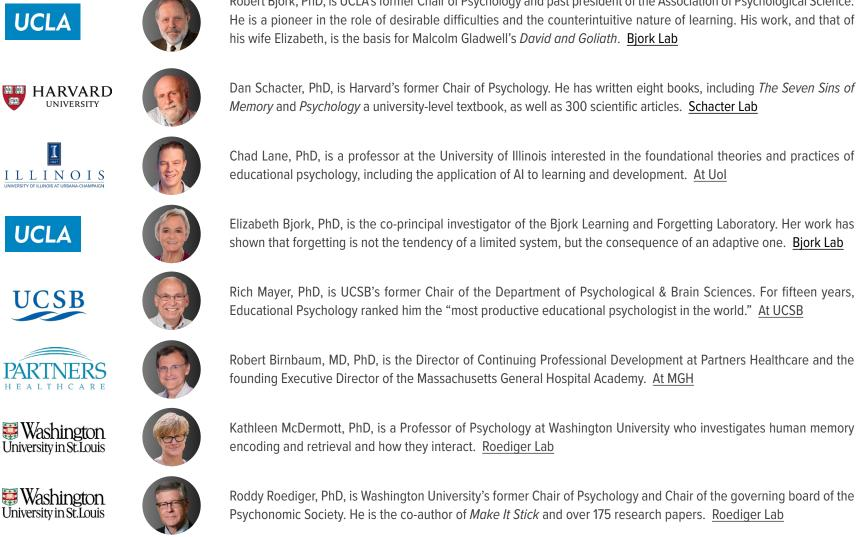
Lucy A. Savitz

Director, Center for Healthcare Research, Vice President, Kaiser Permanente Northwest. Kaiser



LEARNING SCIENCE ADVISORY BOARD

We work with the top Human Learning Science labs in the United States to understand the neuro-mechanics of human learning so we can develop the most advanced evidence-based learning platform in the world.



Robert Bjork, PhD, is UCLA's former Chair of Psychology and past president of the Association of Psychological Science. He is a pioneer in the role of desirable difficulties and the counterintuitive nature of learning. His work, and that of his wife Elizabeth, is the basis for Malcolm Gladwell's David and Goliath. Bjork Lab

Dan Schacter, PhD, is Harvard's former Chair of Psychology. He has written eight books, including The Seven Sins of Memory and Psychology a university-level textbook, as well as 300 scientific articles. Schacter Lab

Chad Lane, PhD, is a professor at the University of Illinois interested in the foundational theories and practices of educational psychology, including the application of AI to learning and development. At Uol

Elizabeth Bjork, PhD, is the co-principal investigator of the Bjork Learning and Forgetting Laboratory. Her work has shown that forgetting is not the tendency of a limited system, but the consequence of an adaptive one. Bjork Lab

Rich Mayer, PhD, is UCSB's former Chair of the Department of Psychological & Brain Sciences. For fifteen years, Educational Psychology ranked him the "most productive educational psychologist in the world." At UCSB



Kathleen McDermott, PhD, is a Professor of Psychology at Washington University who investigates human memory

Roddy Roediger, PhD, is Washington University's former Chair of Psychology and Chair of the governing board of the Psychonomic Society. He is the co-author of *Make It Stick* and over 175 research papers. Roediger Lab

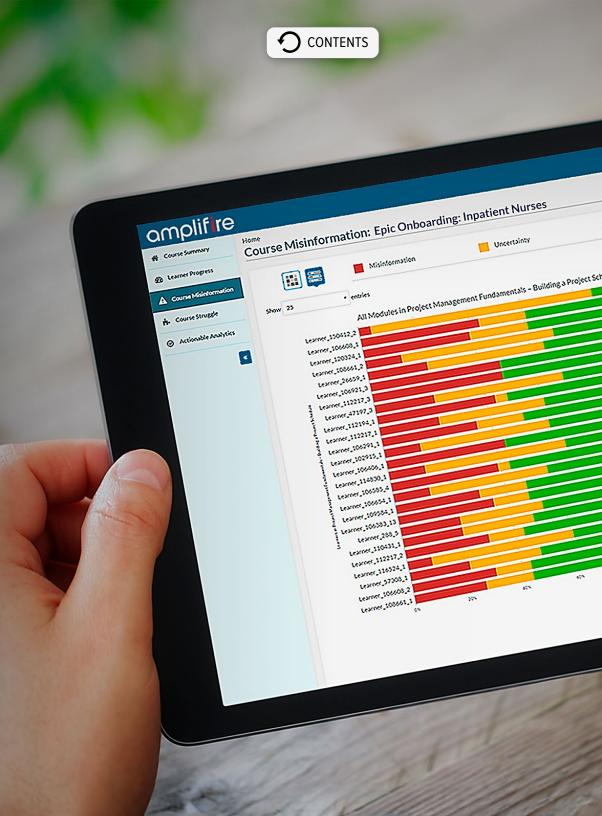
Striving to Deliver Value

- Personalized algorithm that eliminates knowledge gaps, uncertainty, and confidently held misinformation
- Al-based virtual coach that nudges, praises, and refreshes knowledge for each individual learner
- Scalability with over 2.5 billion interactions to date
- Engages technicians through cognitive triggers based in psychology and gaming theory
- Visibility into mastery, misinformation, and struggle at any level: location, clinician, tenure, specialty

Please get in touch to see if Amplifire is right for your healthcare system:

720-799-1319 hello@amplifire.com

Learn more: amplifire.com





Amplifire HEALTHCARE ALLIANCE

Performance through evidence-based training

